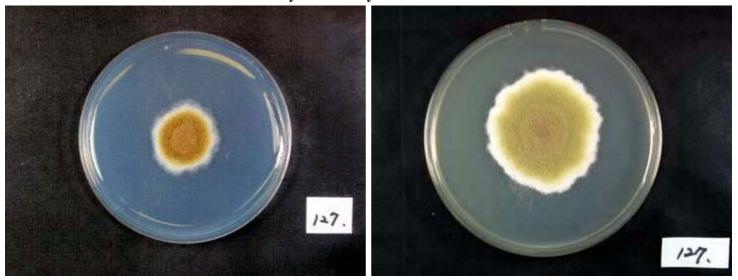
## **RIB127** *A.oryzae* var. *oryzae* Murakami



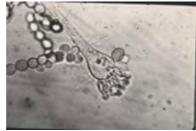
**Colony on CD plate** 


Colony on koji extract plate

## Mycological characters

| Color of old slant<br>culture        | Diameter (mm) of<br>colony at 34 C   | Reverse side of Colony      |                                     | Salaratia                  |
|--------------------------------------|--|-----------------------------|-------------------------------------|----------------------------|
|                                      |  | Wrinkling                   | Color                               | Sclerotia                  |
| 1                                    | 1  | 1                           | 2                                   | 1                          |
| Roughness of stalk                   | Length of stalk (mm)   | Diameter of<br>vesicles (μ) | Roughness of conidia                | Diameter of<br>conidia (µ) |
| 6                                    | 3  | 2                           | 3                                   | 6                          |
| Ratio of biseriate<br>sterigmata (%) | Production   |                             |                                     |                            |
|                                      | Kojic acid   | Pigments                    | Aflatoxins                          | Amylase                    |
| 3                                    | 1  | 1                           | 1                                   | 4                          |
| Coloration of<br>hydroquinone        | Reduction of methylene<br>blue   | Browning of rice<br>koji    | Pink color of conida in meidum with |                            |
|                                      |  |                             | Anisic acid                         | Anisaldehyde               |
| 4                                    | 2  | 1                           | 3                                   | 1                          |
| Note                                 | from sake koji, Higuchi, Hishiroku,Kawa-da, Akita-Konno, Osaka-Konno and Ma-<br>rufuku(1954-1962)<br>ITS type A1a, AFHC type A. oryzae group2 (Tominaga et. al, AEM, 72, 484 (2006),<br>Kiyota et. al, JBB, 111, 512 (2011)) |                             |                                     |                            |







Photographs of conidiophore